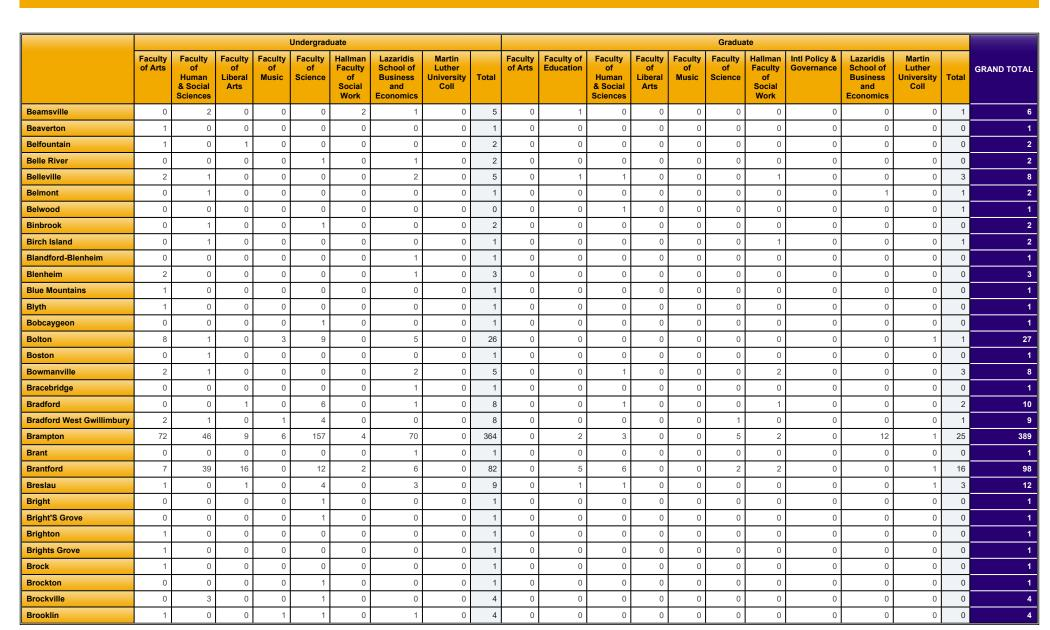


E3 1 of 14



E3 2 of 14

					Undergrad	uate									Gradua	ite					
	Faculty of Arts	Faculty of Human & Social Sciences	Faculty of Liberal Arts	Faculty of Music	Faculty of Science	Hallman Faculty of Social Work	Lazaridis School of Business and Economics	Martin Luther University Coll	Total	Faculty of Arts	Faculty of Education	Faculty of Human & Social Sciences	Faculty of Liberal Arts	Faculty of Music	Faculty of Science	Hallman Faculty of Social Work	Intl Policy & Governance	Lazaridis School of Business and Economics	Martin Luther University Coll	Total	GRAND TOTAL
Brussels	0	0	0	0	2	0	0	0	2	0	0	0	0	0	0	0	0	0	0	0	2
Burlington	45	11	1	3	50	4	33	0	147	0	4	3	0	0	0	1	0	7	1	16	163
Caledon	10	9	0	0	9	0	8	0	36	0	2	0	0	0	0	1	0	1	0	4	40
Caledon East	3	0	0	0	0	0	0	0	3	0	0	0	0	0	0	0	0	0	0	0	3
Caledonia	1	1	0	0	1	1	0	0	4	0	0	0	0	0	0	0	0	0	0	0	4
Callander	1	0	0	0	0	0	0	0	1	0	0	0	0	0	0	0	0	0	0	0	1
Cambridge	28	26	13	1	55	8	22	0	153	0	6	3	0	0	1	2	0	8	1	21	174
Campbellford	0	0	0	0	0	0	1	0	1	0	0	0	0	0	0	0	0	0	0	0	1
Campbellville	0	0	0	0	0	0	2	0	2	0	1	0	0	0	0	0	0	0	0	1	3
Canada	0	0	0	0	1	0	0	0	1	0	0	0	0	0	0	0	0	0	0	0	1
Carlisle	5	0	0	0	0	0	2	0	7	0	1	0	0	0	0	0	0	0	0	1	8
Carrying Place	1	1	0	0	0	0	0	0	2	0	0	0	0	0	0	0	0	0	0	0	2
Casselman	0	1	0	0	0	0	0	0	1	0	0	0	0	0	0	0	0	0	0	0	1
Cayuga	0	0	0	0	0	1	0	0	1	0	0	0	0	0	0	0	0	0	0	0	1
Chatham	4	2	0	1	4	0	2	0	13	0	0	1	0	0	0	0	0	0	0	1	14
Chatsworth	0	0	0	0	1	0	0	0	1	0	0	0	0	0	0	0	0	0	0	0	1
Chesterville	0	1	0	0	0	0	0	0	1	0	0	0	0	0	0	0	0	0	0	0	1
Claremont	0	0	0	0	0	0	0	0	0	0	0	1	0	0	0	0	0	0	0	1	1
Clarksburg	0	0	0	0	0	0	1	0	1	0	0	0	0	0	0	0	0	0	0	0	1
Cobourg	0	1	0	0	1	0	0	0	2	0	0	0	0	0	0	1	0	0	0	1	3
Coldwater	0	0	0	0	0	0	0	0	0	0	0	3	0	0	0	0	0	0	0	3	3
Collingwood	4	0	0	0	3	0	2	0	9	0	0	0	0	0	0	0	0	0	0	0	9
Concord	2	0	0	1	2	0	0	0	5	0	1	0	0	0	0	0	0	0	0	1	6
Conestogo	1	1	0	0	1	0	2	0	5	0	1	0	0	0	0	0	0	0	0	1	6
Coniston	0	0	0	0	0	0	0	0	0	0	0	0	0	0	0	1	0	0	0	1	1
Cookstown	0	0	0	0	1	0	0	0	1	0	0	0	0	0	0	0	0	0	0	0	1
Corbeil	0	0	0	0	1	0	0	0	1	0	0	0	0	0	0	0	0	0	0	0	1
Corbyville	1	0	0	0	0	0	0	0	1	0	0	0	0	0	0	0	0	0	0	0	1
Cornwall	0	3	0	0	0	0	0	0	3	0	0	0	0	0	0	0	0	0	0	0	3
Cottam	1	0	0	0	0	0	0	0	1	0	0	0	0	0	0	0	0	0	0	0	1
Courtice	0	0	0	1	2	0	0	0	3	0	1	1	0	0	0	0	0	0	0	2	5
Curve Lake	0	1	0	0	0	0	0	0	1	0	0	0	0	0	0	0	0	0	0	0	1

E3 3 of 14



					Undergrad	uate									Gradua	ite					
	Faculty of Arts	Faculty of Human & Social Sciences	Faculty of Liberal Arts	Faculty of Music	Faculty of Science	Hallman Faculty of Social Work	Lazaridis School of Business and Economics	Martin Luther University Coll	Total	Faculty of Arts	Faculty of Education	Faculty of Human & Social Sciences	Faculty of Liberal Arts	Faculty of Music	Faculty of Science	Hallman Faculty of Social Work	Intl Policy & Governance	Lazaridis School of Business and Economics	Martin Luther University Coll	Total	GRAND TOTAL
Dashwood	0	0	0	0	0	0	1	0	1	0	0	0	0	0	0	0	0	0	0	0	1
Deep River	0	0	0	0	1	0	0	0	1	0	0	0	0	0	0	0	0	0	0	0	1
Delhi	1	1	0	0	1	0	0	0	3	0	0	0	0	0	0	0	0	0	0	0	3
Douglas	0	1	0	0	0	0	0	0	1	0	0	0	0	0	0	0	0	0	0	0	1
Douro-Dummer	0	1	0	0	0	0	0	0	1	0	0	0	0	0	0	0	0	0	0	0	1
Dresden	2	0	0	0	0	0	1	0	3	0	0	0	0	0	0	0	0	0	0	0	3
Drumbo	1	0	0	0	0	0	0	0	1	0	0	0	0	0	0	0	0	0	0	0	1
Dundalk	0	0	0	0	1	0	0	0	1	0	0	0	0	0	0	1	0	0	0	1	2
Dundas	5	0	1	0	4	0	2	0	12	0	0	0	0	0	0	0	0	0	0	0	12
Dunnville	0	0	2	0	1	0	0	0	3	0	0	0	0	0	0	0	0	0	0	0	3
Dunrobin	0	0	0	0	0	0	0	0	0	0	0	1	0	0	0	0	0	0	0	1	1
Durham	1	0	0	0	0	0	0	0	1	0	0	0	0	0	0	0	0	1	0	1	2
Dutton	0	1	0	0	0	0	0	0	1	0	0	0	0	0	0	0	0	0	0	0	1
East Garafraxa	0	0	0	0	1	0	0	0	1	0	0	0	0	0	0	0	0	0	0	0	1
East Gwillimbury	2	1	0	0	0	0	0	0	3	0	0	1	0	0	0	0	0	1	1	3	6
East York	11	2	1	0	8	0	5	0	27	0	0	1	0	0	0	1	0	0	0	2	29
Eden	0	0	1	0	0	0	0	0	1	0	0	0	0	0	0	0	0	0	0	0	1
Elginburg	0	0	0	0	0	0	0	0	0	0	0	0	0	0	0	1	0	0	0	1	1
Elmira	4	0	0	0	5	0	1	0	10	0	2	1	0	0	1	0	0	2	2	8	18
Elmvale	0	0	0	0	1	0	0	0	1	0	0	0	0	0	0	0	0	0	0	0	1
Elora	6	0	0	0	2	0	0	0	8	0	1	0	0	0	0	0	0	0	1	2	10
Embro	0	0	0	0	1	0	0	0	1	0	0	0	0	0	0	0	0	0	0	0	1
Ennismore	0	0	0	0	0	0	0	0	0	0	1	1	0	0	0	0	0	0	0	2	2
Erin	0	1	0	0	3	0	1	0	5	0	0	2	0	0	0	0	0	0	0	2	7
Essex	0	0	0	0	1	0	0	0	1	0	0	0	0	0	0	0	0	0	0	0	1
Ethel	1	0	0	0	0	0	0	0	1	0	0	0	0	0	0	0	0	0	0	0	1
Etobicoke	18	6	0	1	28	1	21	0	75	0	2	0	0	0	2	4	0	9	0	17	92
Exeter	0	2	0	0	1	0	0	0	3	0	0	0	0	0	0	0	0	0	0	0	3
Fenelon Falls	0	0	0	0	1	0	0	0	1	0	0	0	0	0	0	0	0	0	0	0	1
Fenwick	0	1	0	0	0	0	0	0	1	0	0	0	0	0	0	0	0	0	0	0	1
Fergus	5	1	0	0	4	1	1	0	12	0	0	1	0	0	0	1	0	1	0	3	15
Fonthill	0	1	0	0	1	1	2	0	5	0	0	1	0	0	0	0	0	0	0	1	6

E3 4 of 14



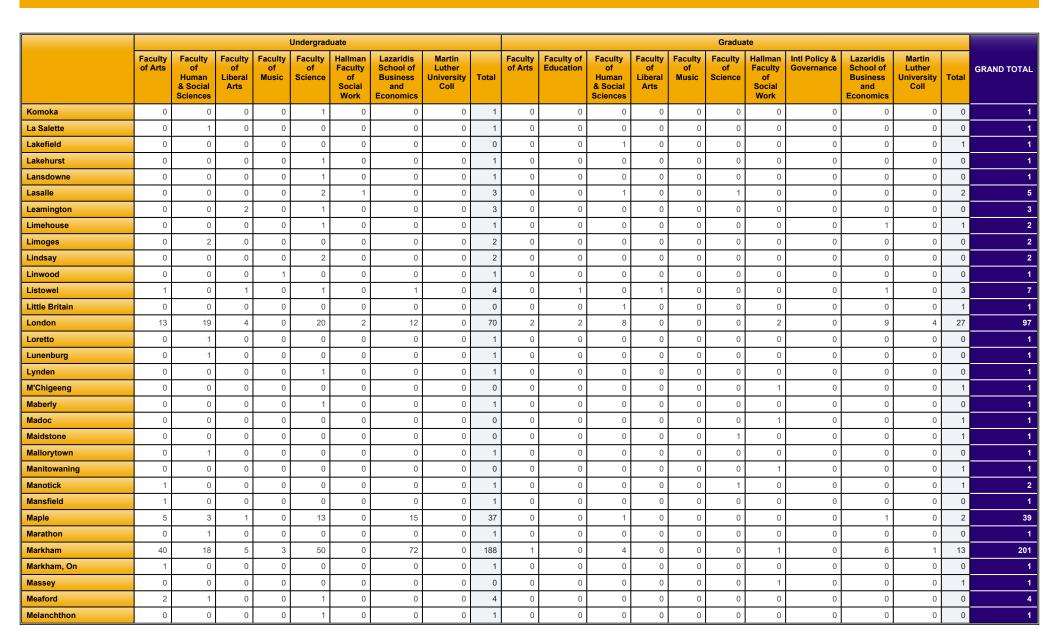
					Undergrad	uate									Gradua	ite					
	Faculty of Arts	Faculty of Human & Social Sciences	Faculty of Liberal Arts	Faculty of Music	Faculty of Science	Hallman Faculty of Social Work	Lazaridis School of Business and Economics	Martin Luther University Coll	Total	Faculty of Arts	Faculty of Education	Faculty of Human & Social Sciences	Faculty of Liberal Arts	Faculty of Music	Faculty of Science	Hallman Faculty of Social Work	Intl Policy & Governance	Lazaridis School of Business and Economics	Martin Luther University Coll	Total	GRAND TOTAL
Forest	0	0	0	0	0	0	0	0	0	0	0	1	0	0	0	0	0	0	0	1	1
Fort Albany	0	0	0	0	0	0	0	0	0	0	0	0	0	0	0	3	0	0	0	3	3
Fort Erie	0	0	0	0	1	0	0	0	1	0	0	0	0	0	0	0	0	0	0	0	1
Fort Frances	0	0	0	0	1	0	0	0	1	0	0	0	0	0	0	0	0	0	0	0	1
Foxboro	0	0	0	0	0	0	0	0	0	0	0	1	0	0	0	0	0	0	0	1	1
Freelton	0	1	0	0	0	0	2	0	3	0	0	0	0	0	0	0	0	0	0	0	3
Gads Hill	0	0	0	0	1	0	0	0	1	0	0	0	0	0	0	0	0	0	0	0	1
Gananoque	0	1	0	0	0	0	0	0	1	0	0	0	0	0	0	1	0	0	0	1	2
Georgetown	15	2	1	0	16	0	0	0	34	0	4	2	0	0	0	0	1	1	0	8	42
Georgian Bluffs	1	0	0	0	0	0	0	0	1	0	0	0	0	0	0	0	0	0	0	0	1
Georgina	0	0	0	0	0	0	0	0	0	0	0	0	0	0	0	1	0	0	0	1	1
Geraldton	0	0	0	0	0	0	0	0	0	0	0	1	0	0	0	1	0	0	0	2	2
Glen Williams	1	0	0	0	1	0	0	0	2	0	1	0	0	0	0	0	0	0	0	1	3
Glencoe	0	1	0	0	0	0	0	0	1	0	0	0	0	0	0	0	0	0	0	0	1
Gloucester	0	0	0	0	0	0	0	0	0	0	0	0	0	0	0	1	0	0	0	1	1
Goderich	1	0	0	1	1	0	1	0	4	0	0	0	0	1	0	0	0	0	0	1	5
Gore Bay	0	1	0	0	0	0	0	0	1	0	0	0	0	0	0	1	0	0	0	1	2
Gormley	0	0	0	0	0	0	1	0	1	0	0	0	0	0	0	0	0	0	0	0	1
Gowanstown	0	0	0	0	1	0	0	0	1	0	0	0	0	0	0	0	0	0	0	0	1
Grafton	0	0	0	0	1	0	0	0	1	0	0	0	0	0	0	0	0	0	0	0	1
Grand Valley	0	2	0	0	1	0	0	0	3	0	0	0	0	0	0	0	0	0	0	0	3
Greely	0	1	0	0	0	0	0	0	1	0	0	0	0	0	0	0	0	0	0	0	1
Grimsby	1	4	0	0	1	0	0	0	6	0	0	1	0	0	0	0	0	0	0	1	7
Guelph	22	7	1	1	41	3	13	0	88	0	6	3	0	0	2	0	0	6	3	20	108
Hagersville	1	0	3	0	1	0	0	0	5	0	0	0	0	0	0	0	0	0	0	0	5
Halton Hills	0	0	0	0	1	0	0	0	1	0	0	0	0	0	0	0	0	0	0	0	1
Hamilton	18	46	16	2	17	9	7	0	115	0	2	1	1	1	0	4	0	3	2	14	129
Hanmer	0	0	0	0	0	0	0	0	0	0	0	0	0	0	0	1	0	0	0	1	1
Hannon	0	1	1	0	1	1	1	0	5	0	0	0	0	0	0	0	0	0	0	0	5
Hanover	0	0	0	0	1	1	0	0	2	0	0	0	0	0	0	0	0	0	0	0	2
Harrisburg	0	0	0	0	0	0	0	0	0	0	0	1	0	0	0	0	0	0	0	1	1
Harriston	0	0	0	0	0	0	0	0	0	0	1	0	0	0	0	0	0	0	0	1	1

E3 5 of 14

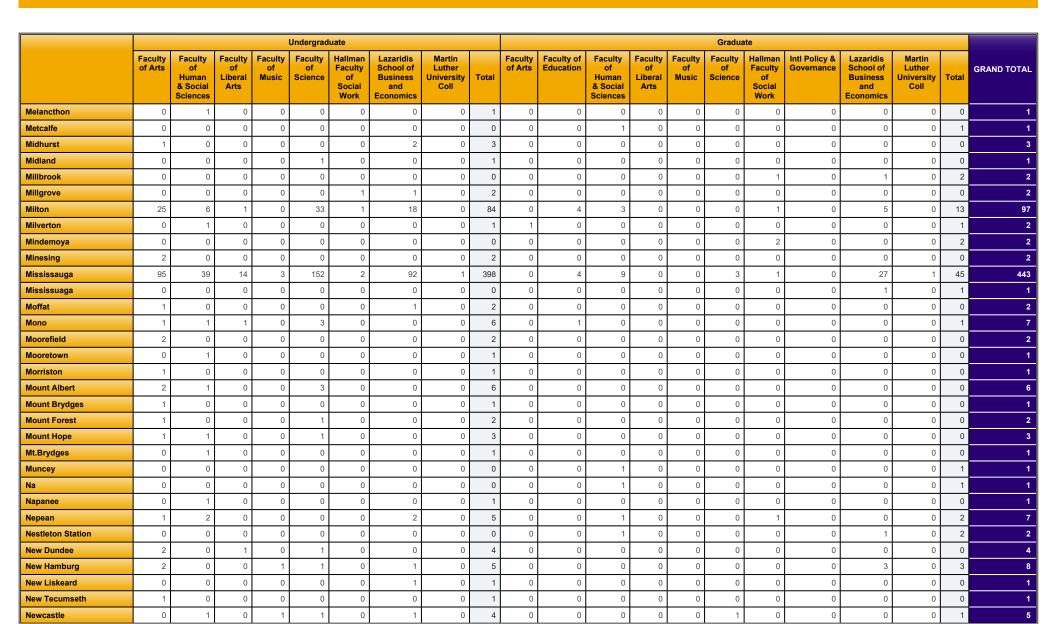


					Undergrad	uate									Gradua	ıte					
	Faculty of Arts	Faculty of Human & Social Sciences	Faculty of Liberal Arts	Faculty of Music	Faculty of Science	Hallman Faculty of Social Work	Lazaridis School of Business and Economics	Martin Luther University Coll	Total	Faculty of Arts	Faculty of Education	Faculty of Human & Social Sciences	Faculty of Liberal Arts	Faculty of Music	Faculty of Science	Hallman Faculty of Social Work	Intl Policy & Governance	Lazaridis School of Business and Economics	Martin Luther University Coll	Total	GRAND TOTAL
Harrowsmith	0	0	0	0	1	0	0	0	1	0	0	0	0	0	0	0	0	0	0	0	1
Hastings	0	0	0	0	0	0	0	0	0	0	0	0	0	0	0	1	0	0	0	1	1
Hawkesbury	0	1	0	0	0	0	0	0	1	0	0	0	0	0	0	0	0	0	0	0	1
Heidelberg	1	0	0	0	1	0	0	0	2	0	0	0	0	0	0	0	0	1	0	1	3
Hillsdale	0	0	0	0	1	0	0	0	1	0	0	0	0	0	0	0	0	0	0	0	1
Holland Centre	0	1	0	0	0	0	0	0	1	0	0	0	0	0	0	0	0	0	0	0	1
Holland Landing	1	0	0	0	0	0	1	0	2	0	0	1	0	0	0	0	0	0	0	1	3
Hudson	0	0	0	0	0	0	0	0	0	0	0	0	0	0	0	1	0	0	0	1	1
Hunstville	1	0	0	0	0	0	0	0	1	0	0	0	0	0	0	0	0	0	0	0	1
Huntsville	0	0	0	0	2	0	0	0	2	0	0	1	0	0	0	0	0	0	0	1	3
Ingersoll	3	1	0	1	0	0	0	0	5	0	0	0	0	0	0	0	0	1	0	1	6
Innerkip	1	0	0	0	0	0	0	0	1	0	0	1	0	0	0	0	0	0	0	1	2
Innisfil	5	1	0	0	4	0	1	0	11	0	0	0	0	0	0	0	0	0	0	0	11
Jarvis	0	1	0	0	0	0	0	0	1	0	0	0	0	0	0	0	0	0	0	0	1
Jordan Station	1	0	0	0	0	0	0	0	1	0	0	1	0	0	0	0	0	0	0	1	2
Kanata	0	2	0	0	2	0	1	0	5	0	0	0	0	0	0	0	0	0	0	0	5
Kapuskasing	0	0	0	0	1	0	0	0	1	0	0	0	0	0	0	0	0	0	0	0	1
Keewatin	0	0	0	0	0	0	0	0	0	0	0	1	0	0	0	0	0	0	0	1	1
Kemble	0	0	0	0	0	0	0	0	0	0	0	1	0	0	0	0	0	0	0	1	1
Kemptville	0	0	0	0	0	0	0	0	0	0	0	0	0	0	0	0	0	0	1	1	1
Kent Bridge	0	0	0	0	1	0	0	0	1	0	0	0	0	0	0	0	0	0	0	0	1
Kerwood	0	0	0	0	0	0	1	0	1	0	0	0	0	0	0	0	0	0	0	0	1
Keswick	1	2	0	0	1	0	1	0	5	0	0	0	0	0	0	0	0	0	0	0	5
Kettleby	0	0	0	0	0	0	1	0	1	0	0	0	0	0	0	0	0	0	0	0	1
Kincardine	3	0	0	0	2	1	1	0	7	0	1	0	0	0	0	0	0	0	0	1	8
King	0	0	0	0	2	0	0	0	2	0	0	0	0	0	0	0	0	0	0	0	2
King City	1	0	0	0	3	0	5	0	9	0	0	0	0	0	0	0	0	0	0	0	9
Kingston	3	7	0	1	5	0	4	0	20	0	0	4	0	0	2	0	0	0	1	7	27
Kingsville	0	0	0	0	1	0	0	0	1	0	0	0	0	0	0	0	0	0	0	0	1
Kitchener	99	27	6	5	123	2	41	0	303	3	21	4	0	0	6	6	0	32	4	76	379
Kleinburg	2	0	0	0	1	0	4	0	7	0	0	0	0	0	0	0	0	1	0	1	8
Kliengburg	0	0	0	0	1	0	0	0	1	0	0	0	0	0	0	0	0	0	0	0	1

E3 6 of 14



E3 7 of 14



E3 8 of 14



					Undergrad	uate									Gradua	ite					
	Faculty of Arts	Faculty of Human & Social Sciences	Faculty of Liberal Arts	Faculty of Music	Faculty of Science	Hallman Faculty of Social Work	Lazaridis School of Business and Economics	Martin Luther University Coll	Total	Faculty of Arts	Faculty of Education	Faculty of Human & Social Sciences	Faculty of Liberal Arts	Faculty of Music	Faculty of Science	Hallman Faculty of Social Work	Intl Policy & Governance	Lazaridis School of Business and Economics	Martin Luther University Coll	Total	GRAND TOTAL
Newington	0	1	0	0	0	0	0	0	1	0	0	0	0	0	0	0	0	0	0	0	1
Newmarket	8	7	3	0	25	0	15	0	58	0	0	0	0	0	0	1	0	1	0	2	60
Niagara Falls	3	1	0	1	0	0	2	0	7	0	0	0	0	0	0	0	0	0	0	0	7
Niagara On The Lake	2	1	0	1	1	0	0	0	5	0	0	0	0	0	0	0	0	0	0	0	5
Niagara-On-The-Lake	0	0	0	0	1	0	0	0	1	0	0	0	0	0	0	0	0	0	0	0	1
Nobleton	0	0	0	0	2	0	2	0	4	0	0	1	0	0	0	0	0	0	0	1	5
North Bay	0	0	0	0	3	0	2	0	5	0	0	0	0	0	0	2	0	0	0	2	7
North York	27	7	0	0	26	0	26	0	86	0	1	0	0	0	2	1	0	11	0	15	101
Norwich	0	0	0	0	1	0	0	0	1	0	0	0	0	0	0	0	0	0	0	0	1
Noti	0	1	0	0	0	0	0	0	1	0	0	0	0	0	0	0	0	0	0	0	1
Nottawa	0	0	0	0	1	0	0	0	1	0	0	0	0	0	0	0	0	0	0	0	1
Oakville	76	8	3	3	64	1	63	0	218	2	9	1	0	0	0	3	0	6	1	22	240
Ohsweken	1	4	2	0	0	0	0	0	7	0	0	0	0	0	0	1	0	0	0	1	8
Omemee	0	1	0	0	0	0	0	0	1	0	0	0	0	0	0	0	0	0	0	0	1
Orangeville	6	5	0	1	6	0	1	0	19	0	0	0	0	0	0	0	0	1	0	1	20
Orillia	0	1	0	0	1	0	0	0	2	0	0	0	0	0	0	0	0	1	0	1	3
Orleans	1	0	0	0	0	0	0	0	1	0	0	1	0	0	0	0	0	0	0	1	2
Orléans	0	4	0	0	0	0	0	0	4	0	0	2	0	0	0	0	0	0	0	2	6
Oro-Medonte	1	1	0	0	3	0	1	0	6	0	0	0	0	0	0	1	0	0	0	1	7
Oshawa	5	6	0	1	4	0	4	0	20	0	0	2	0	0	1	0	0	0	0	3	23
Ottawa	1	12	1	1	4	0	3	0	22	0	1	18	0	0	4	4	0	0	4	31	53
Owen Sound	1	3	0	1	6	0	0	0	11	0	0	1	0	0	0	0	0	0	0	1	12
Oxford Station	0	1	0	0	0	0	0	0	1	0	0	0	0	0	0	0	0	0	0	0	1
Paisley	0	0	0	0	1	0	0	0	1	0	0	0	0	0	0	0	0	0	0	0	1
Palgrave	0	0	0	0	0	0	1	0	1	0	0	0	0	0	0	0	0	0	0	0	1
Palmer Rapids	1	0	0	0	0	0	0	0	1	0	0	0	0	0	0	0	0	0	0	0	1
Palmerston	0	1	0	0	0	0	0	0	1	0	0	0	0	0	0	0	0	0	0	0	1
Paris	3	2	2	0	3	0	0	0	10	0	1	0	0	0	0	1	0	0	0	2	12
Parkhill	1	0	0	0	0	0	0	0	1	0	0	0	0	0	0	0	0	0	0	0	1
Parry Sound	0	0	0	0	0	0	0	0	0	0	0	0	0	0	0	0	0	0	1	1	1
Pembroke	0	1	0	0	0	0	0	0	1	0	0	0	0	0	0	1	0	0	0	1	2
Penetanguishene	0	0	0	0	1	0	0	0	1	0	0	0	0	0	0	1	0	0	0	1	2

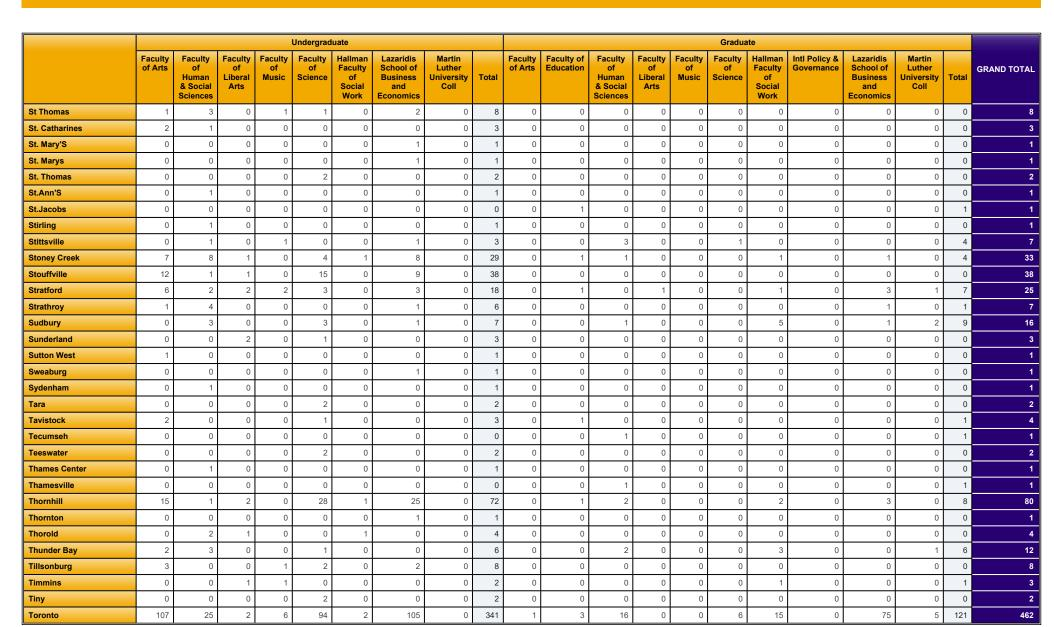
E3 9 of 14

					Undergrad	luate									Gradua	te					
	Faculty of Arts	Faculty of Human & Social Sciences	Faculty of Liberal Arts	Faculty of Music	Faculty of Science	Hallman Faculty of Social Work	Lazaridis School of Business and Economics	Martin Luther University Coll	Total	Faculty of Arts	Faculty of Education	Faculty of Human & Social Sciences	Faculty of Liberal Arts	Faculty of Music	Faculty of Science	Hallman Faculty of Social Work	Intl Policy & Governance	Lazaridis School of Business and Economics	Martin Luther University Coll	Total	GRAND TOTAL
Perth Road	1	0	0	0	0	0	0	0	1	0	0	0	0	0	0	0	0	0	0	0	1
Petawawa	0	2	0	0	0	0	0	0	2	0	0	1	0	0	0	0	0	0	0	1	3
Peterborough	2	5	0	0	0	0	1	0	8	0	1	0	0	0	0	1	0	0	1	3	11
Peterbrough	0	1	0	0	0	0	0	0	1	0	0	0	0	0	0	0	0	0	0	0	1
Petersburg	0	0	0	0	2	0	0	0	2	0	0	0	0	0	0	0	0	0	0	0	2
Phelpston	0	0	0	0	2	0	0	0	2	0	0	0	0	0	0	0	0	0	0	0	2
Pickering	11	1	0	1	9	0	8	0	30	0	1	1	0	0	0	1	0	2	0	5	35
Plattsville	1	0	0	0	0	1	0	0	2	0	0	0	0	0	0	0	0	0	0	0	2
Porcupine	0	2	0	0	0	0	0	0	2	0	0	0	0	0	0	0	0	0	0	0	2
Port Colborne	0	2	0	0	3	0	0	0	5	0	0	1	0	0	0	0	0	0	0	1	6
Port Dover	0	0	0	0	0	0	0	0	0	0	1	0	0	0	0	0	0	0	0	1	1
Port Elgin	0	1	0	0	5	0	0	0	6	0	0	0	0	0	0	0	0	0	0	0	6
Port Hope	1	0	0	0	1	0	0	0	2	0	0	0	0	0	0	0	0	0	0	0	2
Port Mcnicoll	0	1	0	0	0	0	0	0	1	0	0	0	0	0	0	0	0	0	0	0	1
Port Perry	0	1	0	0	1	0	1	0	3	0	0	1	0	0	0	0	0	1	0	2	5
Port Stanley	0	0	0	0	1	0	1	0	2	0	0	0	0	0	0	0	0	0	0	0	2
Prescott	0	1	0	0	0	0	0	0	1	0	0	0	0	0	0	0	0	0	0	0	1
Puslinch	1	1	2	0	1	0	1	0	6	0	0	0	0	0	0	1	0	0	1	2	8
Queensvile	0	0	0	0	1	0	0	0	1	0	0	0	0	0	0	0	0	0	0	0	1
Ramara	0	0	0	0	1	0	0	0	1	0	0	0	0	0	0	0	0	0	0	0	1
Renfrew	0	1	0	0	0	0	0	0	1	0	0	0	0	0	0	0	0	0	0	0	1
Richmond	0	0	0	0	0	0	0	0	0	0	0	1	0	0	0	0	0	0	0	1	1
Richmond Hill	37	7	2	1	44	0	46	0	137	1	0	0	0	0	0	2	0	5	0	8	145
Ridgetown	0	0	0	0	1	0	0	0	1	0	0	0	0	0	0	0	0	0	0	0	1
Ridgeville	1	0	0	0	0	0	0	0	1	0	0	0	0	0	0	0	0	0	0	0	1
Ridgeway	0	0	0	0	0	0	0	0	0	0	0	1	0	0	0	0	0	0	0	1	1
Ripley	1	0	0	0	0	0	0	0	1	0	0	0	0	0	0	0	0	0	0	0	1
Rockwood	0	0	0	1	0	0	0	0	1	0	1	1	0	0	0	0	0	1	0	3	4
Sandford	0	1	0	0	0	0	0	0	1	0	0	0	0	0	0	0	0	0	0	0	1
Sarnia	2	1	0	0	3	0	3	0	9	0	0	0	0	0	0	0	0	0	0	0	9
Sauble Beach	0	1	0	0	0	0	1	0	2	0	0	0	0	0	0	0	0	0	0	0	2
Sault Ste Marie	2	1	0	0	1	0	1	0	5	0	0	0	0	0	1	1	0	0	0	2	7

E3 10 of 14

					Undergrad	uate									Gradua	ite					
	Faculty of Arts	Faculty of Human & Social Sciences	Faculty of Liberal Arts	Faculty of Music	Faculty of Science	Hallman Faculty of Social Work	Lazaridis School of Business and Economics	Martin Luther University Coll	Total	Faculty of Arts	Faculty of Education	Faculty of Human & Social Sciences	Faculty of Liberal Arts	Faculty of Music	Faculty of Science	Hallman Faculty of Social Work	Intl Policy & Governance	Lazaridis School of Business and Economics	Martin Luther University Coll	Total	GRAND TOTAL
Sault Ste. Marie	0	0	0	0	0	0	0	0	0	0	0	0	0	0	1	0	0	0	0	1	1
Scarborough	23	12	5	1	32	2	42	0	117	0	1	2	0	0	2	2	0	8	0	15	132
Schomberg	2	0	0	0	1	0	0	0	3	0	0	0	0	0	0	0	0	0	0	0	3
Scotland	0	1	1	0	0	0	0	0	2	0	0	0	0	0	0	0	0	0	0	0	2
Seaforth	0	1	0	0	2	0	1	0	4	0	0	0	0	0	0	0	0	0	0	0	4
Sebright	0	0	0	0	0	0	1	0	1	0	0	0	0	0	0	0	0	0	0	0	1
Sebringville	0	0	0	0	1	0	0	0	1	0	0	0	0	0	0	0	0	0	2	2	3
Selwyn	0	0	0	0	1	0	0	0	1	0	0	0	0	0	0	1	0	0	0	1	2
Severn	0	0	0	0	0	0	0	0	0	0	0	1	0	0	0	0	0	0	0	1	1
Severn Bridge	0	0	0	0	0	0	1	0	1	0	0	0	0	0	0	0	0	0	0	0	1
Shakespeare	1	0	0	0	0	0	0	0	1	0	0	0	0	0	0	0	0	0	0	0	1
Sharbot Lake	0	1	0	0	0	0	0	0	1	0	0	0	0	0	0	0	0	0	0	0	1
Sheguiandah	0	0	0	0	0	0	0	0	0	0	0	0	0	0	0	1	0	0	0	1	1
Shelburne	1	0	0	1	2	1	0	0	5	0	0	0	0	0	0	0	0	0	0	0	5
Simcoe	1	2	3	0	4	0	1	0	11	0	0	0	0	0	0	0	0	0	0	0	11
Sioux Lookout	0	0	0	0	1	0	0	0	1	0	0	0	0	0	0	0	0	0	0	0	1
Smiths Falls	0	2	0	0	0	0	0	0	2	0	0	0	0	0	0	0	0	0	0	0	2
Smithville	0	2	0	0	1	0	2	0	5	0	0	0	0	0	0	0	0	0	0	0	5
Sombra	0	1	0	0	0	0	0	0	1	0	0	0	0	0	0	0	0	0	0	0	1
South Glengarry	1	0	0	0	0	0	0	0	1	0	0	0	0	0	0	0	0	0	0	0	1
Southampton	1	0	0	0	0	0	1	0	2	0	0	0	0	0	0	0	0	0	0	0	2
Spencerville	0	1	0	0	0	0	0	0	1	0	0	0	0	0	0	0	0	0	0	0	1
Springfield	0	2	0	0	1	0	0	0	3	0	0	0	0	0	0	0	0	0	0	0	3
Springwater	0	0	0	0	1	0	0	0	1	0	0	0	0	0	0	0	0	0	0	0	1
St Agatha	0	0	1	0	1	0	0	0	2	0	1	0	0	0	0	0	0	0	0	1	3
St Catharines	2	4	1	0	2	2	2	0	13	0	0	0	0	0	0	0	0	1	0	1	14
St Clements	0	0	0	0	0	0	0	0	0	0	0	0	0	0	0	0	0	0	1	1	1
St Eugene	0	1	0	0	0	0	0	0	1	0	0	0	0	0	0	0	0	0	0	0	1
St George Brant	0	0	0	0	1	0	0	0	1	0	0	1	0	0	0	0	0	0	0	1	2
St Jacobs	1	0	0	0	0	0	1	0	2	0	0	0	0	0	0	0	0	0	1	1	3
St Marys	1	0	0	0	0	0	0	0	1	0	0	0	0	0	0	0	0	0	0	0	1
St Pauls	0	0	0	0	1	0	0	0	1	0	0	0	0	0	0	0	0	0	0	0	1

E3 11 of 14



E3 12 of 14



					Undergrad	luate									Gradua	te					
	Faculty of Arts	Faculty of Human & Social Sciences	Faculty of Liberal Arts	Faculty of Music	Faculty of Science	Hallman Faculty of Social Work	Lazaridis School of Business and Economics	Martin Luther University Coll	Total	Faculty of Arts	Faculty of Education	Faculty of Human & Social Sciences	Faculty of Liberal Arts	Faculty of Music	Faculty of Science	Hallman Faculty of Social Work	Intl Policy & Governance	Lazaridis School of Business and Economics	Martin Luther University Coll	Total	GRAND TOTAL
Tottenham	0	2	0	0	0	0	0	0	2	0	0	1	0	0	0	0	0	0	0	1	3
Trent Lakes	0	0	0	0	1	0	0	0	1	0	0	0	0	0	0	0	0	0	0	0	1
Trenton	0	2	0	0	0	0	0	0	2	0	0	0	0	0	0	0	0	0	0	0	2
Tyendinaga Mohawk Te	0	0	0	0	0	0	0	0	0	0	0	0	0	0	0	1	0	0	0	1	1
Unionville	2	0	0	0	2	0	1	0	5	0	0	0	0	0	0	0	0	1	0	1	6
Utopia	1	0	0	0	1	0	0	0	2	0	0	0	0	0	0	0	0	0	0	0	2
Uxbridge	4	0	0	0	1	0	2	0	7	0	0	0	0	0	0	0	0	0	0	0	7
Vaughan	4	1	0	0	9	0	5	0	19	1	0	1	0	0	0	0	0	1	0	3	22
Victoria Harbour	0	0	0	0	1	0	0	0	1	0	0	0	0	0	0	0	0	0	0	0	1
Vittoria	1	0	0	0	0	0	0	0	1	0	0	0	0	0	0	0	0	0	0	0	1
Walkerton	0	1	0	0	0	0	0	0	1	0	0	0	0	0	0	0	0	0	0	0	1
Wallaceburg	0	1	0	0	0	0	0	0	1	0	0	0	0	0	0	0	0	0	0	0	1
Wapekeka	0	0	0	0	0	0	0	0	0	0	0	0	0	0	0	1	0	0	0	1	1
Wasaga	0	0	0	0	1	0	0	0	1	0	0	0	0	0	0	0	0	0	0	0	1
Wasaga Beach	3	0	0	0	5	0	1	0	9	0	0	0	0	0	0	0	0	0	0	0	9
Washago	1	0	0	0	0	0	0	0	1	0	0	0	0	0	0	0	0	0	0	0	1
Waterdown	1	4	0	1	7	0	2	0	15	0	3	0	0	0	0	1	0	2	0	6	21
Waterford	0	0	1	0	2	1	0	0	4	0	0	0	0	0	0	0	0	0	0	0	4
Waterloo	106	11	6	10	103	0	36	0	272	1	17	2	0	0	1	1	1	39	6	68	340
Welland	1	0	1	0	2	0	1	0	5	0	0	0	0	0	0	1	0	0	0	1	6
Wellandport	0	0	0	0	0	1	0	0	1	0	0	0	0	0	0	0	0	0	0	0	1
Wellesley	0	1	2	0	2	0	0	0	5	0	0	0	0	0	0	0	0	1	0	1	6
Whitby	6	2	2	2	9	0	15	0	36	0	0	3	0	0	0	1	0	3	0	7	43
Whitchurch-Stouffville	0	1	0	0	1	0	0	0	2	0	0	0	0	0	0	0	0	0	0	0	2
Whitefish	0	0	0	0	1	0	0	0	1	0	0	0	0	0	0	0	0	0	0	0	1
Willow Beach	0	0	0	0	0	0	0	0	0	0	0	1	0	0	0	0	0	0	0	1	1
Wilsonville	1	0	0	0	0	0	0	0	1	0	0	0	0	0	0	0	0	0	0	0	1
Winchester	0	0	0	0	0	0	0	0	0	0	0	1	0	0	0	0	0	0	0	1	1
Windsor	4	4	0	0	0	0	1	0	9	0	0	0	0	0	0	1	0	0	0	1	10
Wingham	0	0	0	0	0	0	0	0	0	0	0	0	0	0	0	0	0	0	1	1	1
Woodbridge	5	0	1	1	11	0	13	0	31	0	0	0	0	0	0	0	0	2	0	2	33
Woodstock	5	6	0	0	2	0	3	0	16	0	1	1	0	0	0	0	0	3	1	6	22

E3 13 of 14



Enrolment Distribution By Geographic Source For Part Time Students From Ontario By Level and By Faculty 2021 Spring as at JUN 30

					Undergrad	luate									Gradua	ite					
	Faculty of Arts	Faculty of Human & Social Sciences	Faculty of Liberal Arts	Faculty of Music	Faculty of Science	Hallman Faculty of Social Work	Lazaridis School of Business and Economics	Martin Luther University Coll	Total		Faculty of Education	Faculty of Human & Social Sciences	Faculty of Liberal Arts	Faculty of Music	Faculty of Science		Intl Policy & Governance	Lazaridis School of Business and Economics	Martin Luther University Coll		GRAND TOTAL
Wooler	0	1	0	0	0	0	0	0	1	0	0	0	0	0	0	0	0	0	0	0	1
Wyoming	1	0	0	0	0	0	0	0	1	0	0	0	0	0	0	0	0	0	0	0	1
York	6	2	0	0	7	0	3	0	18	0	0	1	0	0	0	0	0	0	0	1	19
Zurich	0	1	0	0	2	0	0	0	3	0	0	0	0	0	0	0	0	0	0	0	3
Not Available	0	0	0	0	1	0	1	0	2	0	0	0	0	0	0	0	0	0	0	0	2
GRAND TOTAL	1233	655	162	84	1621	68	1026	1	4850	13	131	178	3	3	49	124	2	330	57	890	5740

E3 14 of 14